

Development of HybSi Membranes for Esterification Reaction

27 JANUARY 2025 MEMBRANE WINTER SCHOOL EINDHOVEN, NETHERLANDS MAHDI NIKBAKHT FINI

SCIENTIST AT TNO





Dutch Organization for Applied Scientific Research TNO



Roadmaps

Sustainable Subsurface

Home to the Geological Survey of the Netherlands. Levering knowledge of the subsurface for the energy transition.

Renewable Electricity

Developing and deploying expertise in wind and solar energy.

System Transition

Enabling a just and socially inclusive energy transition.

CO₂ Neutral Industry

Developing services and technologies for a sustainable industrial sector.



Locations in Netherlands







A Glance at STIP Increasing the CO₂ Neutrality of Energy-Intensive Industry

TECHNOLOGY DEVELOPMENT AND UP SCALING

-) In-process CO_2 capture and use
- Sustainable industrial heat systems
- > Production of green hydrogen

KEY KNOWLEDGE AND EXPERTISE

- Separation enhanced synthesis
- Membrane technology
- Process intensification
- Heat pumps
-) Electrolysis
- > Engineering for piloting & up scaling

STATE OF THE ART RESEARCH FACILITIES

-) Chatelier lab
-) Nollet lab
-) Carnot lab
-) Mollier lab
-) Faraday lab
- > Field Lab Industrial Electrification

- We develop crucial technologies enabling industrial transformation and contributing to a reliable sustainable energy system
- Cutting edge knowledge and expertise enable us to innovate and scale-up technologies and have tangible impact on industrial transformation
- Our research facilities open up new possibilities to fast-track innovations to a higher TRL level



Funded by the European Union under Grant Agreement No 101091887.



MEASURED

Conversion and Separation Technologies (ConSepT) Membrane Separation Technology

- > Development of (hybrid) ceramic membranes:
 - > Ceramic supports providing high chemical and thermal stability
- Intermediate layer between ceramic support and top-layer.
- > Top layer for selective separation:
- 1. Sol-gel (hybrid) chemistry: patented HybSi® membrane
- 2. Polymer top layer
- Development of Pd-based membranes:
 - > Hydrogen purification from a mixture of gases (HySep)
 - Membrane-enhanced ammonia cracking in a membrane reactor
- See <u>www.hybsi.com</u>
- See <u>www.hysep.com</u>







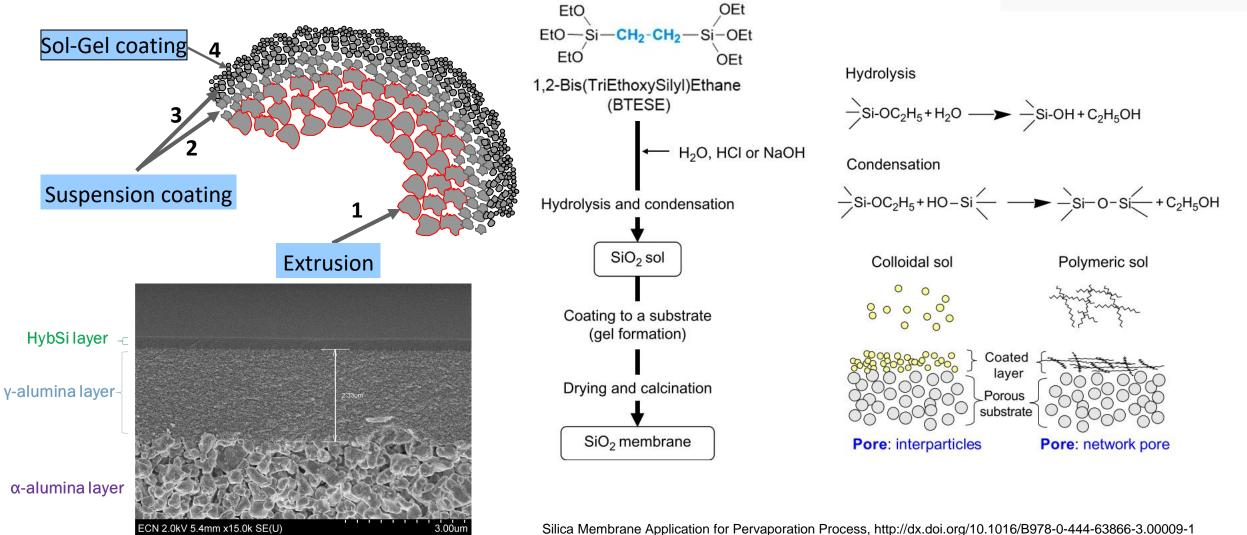






Hybrid Silica (HybSi) Membrane Preparation






Funded by the European Union



Hybrid Silica (HybSi) Membrane Preparation



Coating procedure









• Stainless steel caps

- Coating outside tubular support
- 1 m length, OD: 14 mm, ID: 10 mm





Pervaporation Using HybSi Membrane



Pervaporation (with a hydrophilic membrane):

- = Permeation + Evaporation
- = Water selectively permeates through HybSi®
- = Driving force is partial pressure gradient across membrane:

 $\Delta p_{H_20} = p_{H_20}^F - p_{H_20}^P > 0$

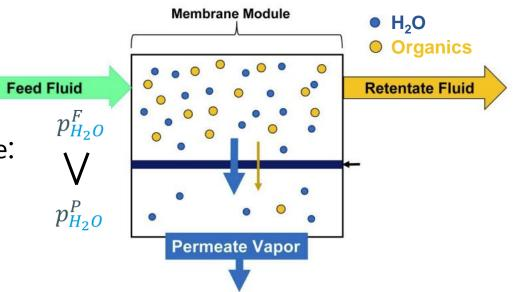
- = More energy efficient than distillation
- = Breaking azeotropes

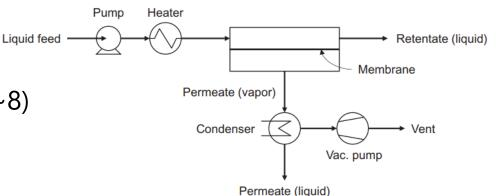
Funded by


the European Union

HybSi[®] separation of water from organic fluids

- Very high stability, operating up to 200°C
- Operating under harsh process conditions (~ 2 < pH < ~8)
- Reduced operating costs in industrial processes



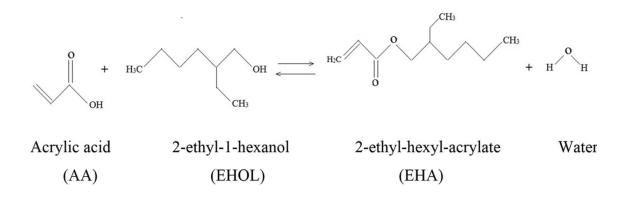






Esterification Reaction of Arkema





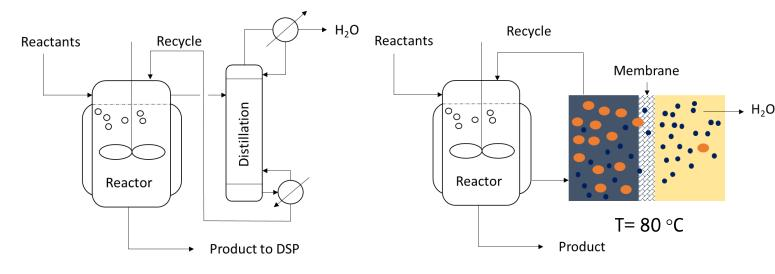
Potential advantages pervaporation:

- Pervaporation is less energy intensive compared to distillation
- Lower temperature => decrease polymerization and blocking of equipment
- Faster water removal => decrease undesired byproducts and higher feedstock efficiencies

State of the Art

MEASURED Approach

- Reaction temperature: 80-100 °C
- Water content: 1-2 wt.%
- Acrylic acid content: 5-10 wt.%
- pH= 4
- Boiling point of the mixture= 160 °C
- Distillation T> 120 °C
- Pervaporation T= 80 °C








Objectives of the MEASURED



- Development of an Acid Resistant HybSi membrane for esterification reaction
- Scaling up the HybSi membrane from tubular mono-channel to mutil-channel geometry

- Coating on outer surface
- L: 1 m, OD:14mm, ID: 10 mm
- 24 Tubes to get 1 m² area







- Coating inside 7 channels
- 1.2 m length, OD:25 mm ID: 6 mm
- 7 Tubes to get 1 m² area

- Demonstration in pilot-scale with 3 m2 membrane area for 3 months
- Cleaning in Place (CIP)



Experimental Protocol



- 1. N_2 permeation measurement test at 3 bars
 - To check if the selective HybSi layer is defect-free
- 2. Pervaporation dehydration of n-butanol/water (5 wt.% water)
 - Selectivity (water concentration in permeate)
 - Permeate Flux

$$J = \frac{m_p}{A \cdot t}$$

m




- 3. Dehydration of Arkema reaction mixture in pervaporation at 80 °C
- 4. Dehydration of n-butanol/water (5 wt.% water) in pervaporation at 80 °C
 - To check if the membrane performance changed after the main pervaporation test





Preparation of 1st Generation of HybSi HybSi Standard

- Tubular ceramic support (Pore size: 3 µm)
- 2 layers of α-alumina (200 nm)
- 1 layer of γ-alumina intermediate layer (3-5 nm)
- HybSi layer (0.5-0.8 nm)



HybSi Standard, Thickness: 250 nm



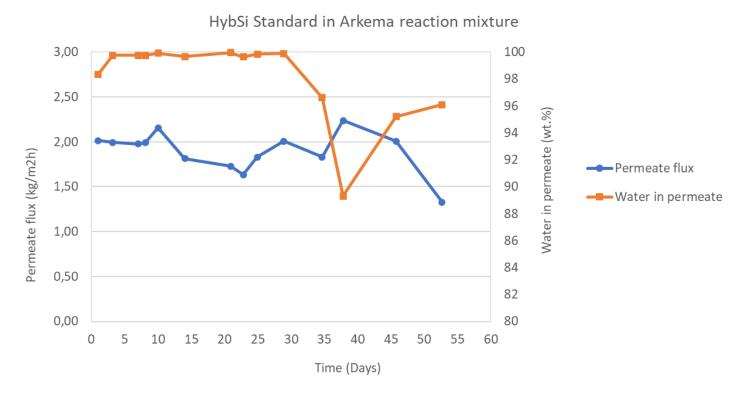




1st Generation of HybSi Pervaporation Stability Test with HybSi Standard



- Arkema mixture: 2 wt.% water, 2EHA (60%), 2EHOH (28%), AA (10%) and Tempo (0.06%)
- T= 80 °C
- Permeate P= 10 mbar
- Flow rate= 160 L/h
- Stable for almost a month
 - Flux= 2 kg/m²h
 - Water in permeat= 99.9 wt.%
- Selectivity dropped from Day 29
- Other components also permeated through the membrane
- Membrane affected by acid attack








Preparation of 2nd Generation of HybSi HybSi Acid Resistant (AR)



- Gamma-alumina sublayer is the weakest link for acid stability in the HybSi Standard.
- Gamma-alumina intermediate layer is eliminated. (TNO Route)
- HybSi sol is directly coated on alpha-alumina layer with sequential coating method
- A thicker selective layer compared to HybSi St.



HybSi AR, Thickness: 850 nm

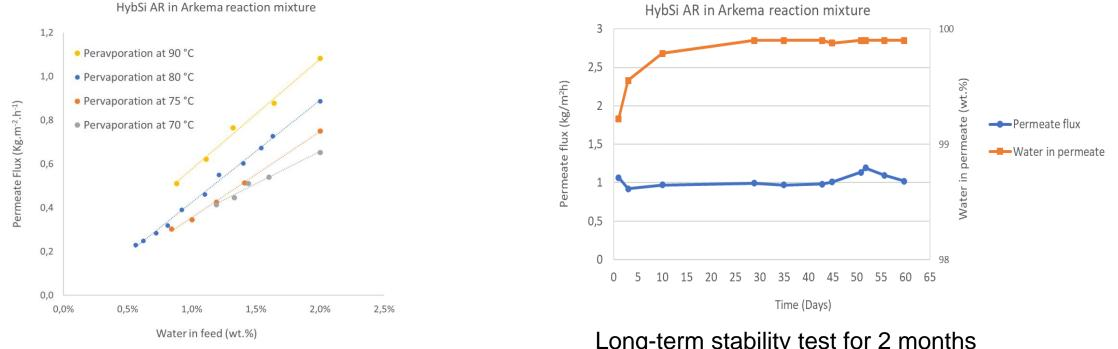




2nd Generation of HybSi Pervaporation Tests with HybSi AR



- Feed: 2 wt.% water in EHA (60%), EHOL (28%), AA (10%) and Tempo (0.06%)
- T= 80 °C, Permeate pressure = 10 mbar, Flow rate= 160 L/h



Short-term test at different temperatures Water in permeate > 99.5 wt.% Long-term stability test for 2 months Stable performance throughout 2 months of test Water in permeate> 99 wt.%; Permeate flux = 1 kg/m²h





Preparation of 3rd Generation of HybSi Multi-Channel HybSi Acid Resistant (AR)

- Sequential coating inside multi-channel CTI supports ID: 6 mm
 - Different CTI MC supports
 - Different coating speeds
 - Different Sol dilutions
 - Intermittent drying



L= 250 mm OD: 25 mm, ID: 6 mm, 7 Channels,

- Multiple coating steps are required
- Challenge: After calcination formation of cracks in HybSi layer.
- Solution: Calcination in lower temperature









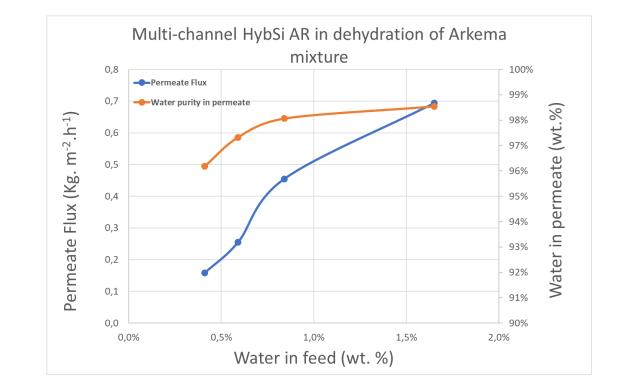
3rd Generation of HybSi Pervaporation Tests with MC HybSi AR



- Feed: 2 wt.% water in EHA (60%), EHOL (28%), AA (10%) and Tempo (0.06%)
- T= 80 °C, Vacuum pressure = 10 mbar, Flow rate= 160 L/h
- In the end: water in feed= 0.27 wt.%











Multi-Channel CTI supports: L= 1.2 m, 7 Channels, Channels ID= 6 mm

Sequential coating method is applied to get desired N₂ permeance

Scaling up of 3rd Generation of HybSi

MC HybSi AR with industrial size

Testing is scheduled in Feb 2025











Conclusions and Next Steps



- 3 Generations of HybSi membrane were developed by TNO.
- The 1st Generation was not acid resistant, and the 2nd Generation was on a tubular support.
- The membrane showed a stable performance in pervaporation dehydration of acid-containing Arkema esterification reaction mixture for 2 months.
- The 3rd Generation of HybSi was prepared inside MC CTI supports based on 2nd generation approach.
- MC HybSi AR membrane showed also a comparable results with good permeability and selectivity
- Upscaling of MC HybSi AR membrane is ongoing on industrial size CTI supports (1.2 m) and will be tested in pervaporation.
- Either of HybSi AR membranes develoted by TNO or CTI will be produced for demonstration phase.

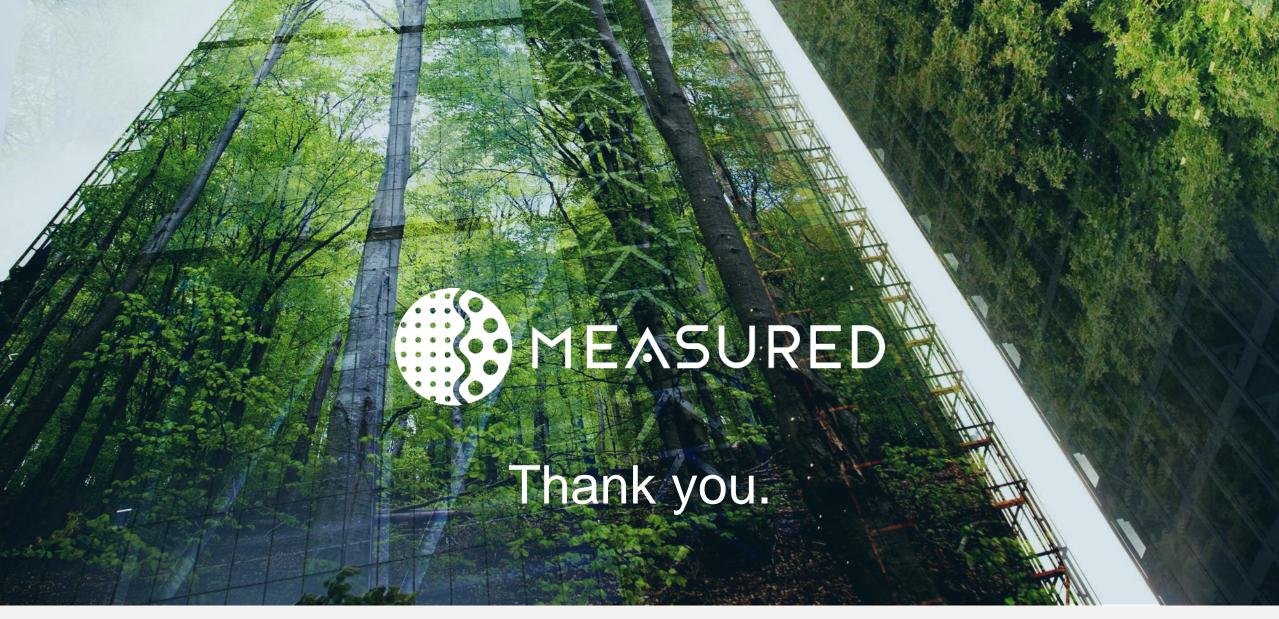














the European Union Funded by the European

Funded by the European Union under Grant Agreement No 101091887.



19